

CARE PUMP

COMPACT4 Advanced line

Number of chambers	4
Max. pressure [mmHg]	220
Number of proprietary therapeutic pre-programs of the medical organization	6
Features for visually impaired/blind people	Voice assistant + special keyboard
Smart Gradient' function	mmHg, %, final pressure
Hold function [s]	1-50
Interval function [s]	1-50
Precise regulation of pressure and time	in steps of 1,5 or 10
Setting of individual pressure in each chamber	included
Number of independent channels	1
Adjustment of the speed of the treatment	1-5
Cuffs	overlapping system
User's own programs	included
List of "Favourites" programs	included
Display	5", TN LCD color touch screen
Weight [kg]	3,1
Dimensions [mm]	300x260x160
Power supply	100÷240 V, 50÷60 Hz
Power consumption	40-70 W
Warranty	1 year

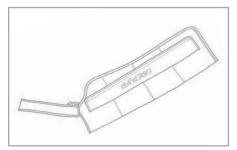
Accessories

Included:



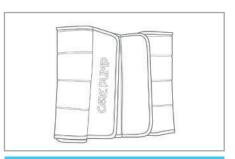
power supply

Optional:



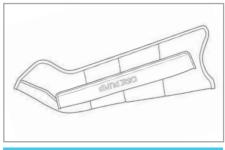
/-chambor arm cuff

CPARM4T



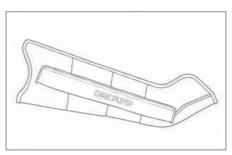
4-chamber waist cuff

CPWAIST4T



4-chamber left leg cuff

CPLEG4TL



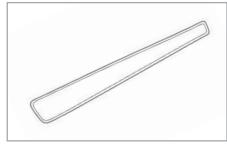
/-chamber right leg cuff

CPLEG4TR



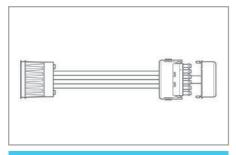
4-chamber short pants

CPSHORTPANTS4T



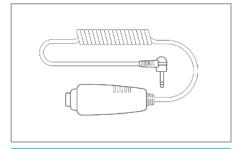
Extension zinner

CPLEGEXT4



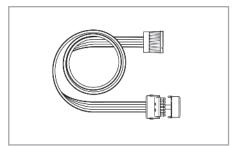
Double splitter

CPDOUBLECONNECTOR4



Patient's safety button

SAFETY BUTTON



Double splitter (long - 150 cm)

CPDOUBLECONNECTOR4L



CPSHORTPANTSEXT4

Therapeutic pre-programs



of the medical organization

